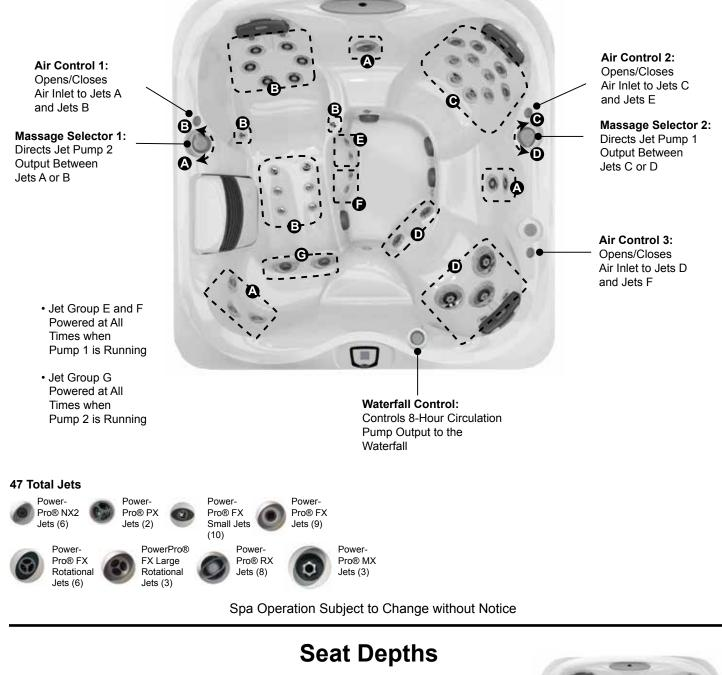
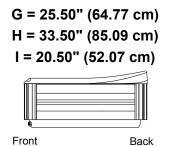
Jacuzzi J-435 Specifications

Seating Capacity	
Dimensions	
	(213.5 cm x 213.5 cm x 95.25 cm Front/110.5 cm Back);
	For Complete Dimensions, See page 83 B D
Perimeter	
Dry Weight	
Filled Weight (Average Fill)	
Water Capacity (Average Fill)	
Filled Weight (Spa Volume)	
Water Capacity (Spa Volume)	
Electronic Controls	. ProTouch™ 2 LCD control panel, user interface displays
	temperature, time, cycles and fingertip jet control. Offers customizing of pre-
Deres 4	programmed filtration cycles, heating modes and water temperature setting.
Pump 1	North America (60 Hz): 1-Speed, 5.1 HP break, 2.5 HP continuous, 56 Frame
Export (50 Hz):	.1-Speed, 2.0 HP continuous
Pump 2	North America (60 Hz): 1-Speed, 5.1 HP break, 2.5 HP continuous, 56 Frame
Export (50 Hz):	.1-Speed, 2.0 HP continuous
Circulation Pump	. Yes, 8-Hour
Total PowerPro® Jets	
Seat A Jets	
	2 PowerPro® NX2, 6 PowerPro® RX, 2 PowerPro® PX, 6 PowerPro® FX Small,
	2 PowerPro® FX Rotational
Seat C Jets	
	2 PowerPro® NX2, 4 PowerPro® FX Rotational, 6 PowerPro® FX
Seat E Jets	
	. 2 PowerPro® NX2, 3 PowerPro® MX, 2 PowerPro® FX Rotational
Footwell (G)	
Massage Selectors	. Հ . 3, On/Off rocker switch air controller
Water Management System	. One ProClarity® 40 ft ² filter cartridge and 1 ProClarity® depth load filter on 8-hour
water wanagement System	circulation pump; one ProCatch® bag with ProClear® 60 ft filter; Floating Weir;
	Factory installed CLEARRAY Active Oxygen™ Clean Water System
Export (50 Hz):	.Factory installed CLEARRAY Active Oxygen™ Clean Water System
	. One waterfall with light, one underwater light, cupholder, massage selector lights,
	indicator light, and exterior lights
ProFinish™ Cabinet Colors	Modern Hardwood, Brushed Gray, and Smoked Ebony
	. Platinum, Silver Pearl, Monaco, Midnight, Porcelain
Headrests	
	One with Independent flow rate (on or off) adjustment; powered by 8-hour circulation
	pump
Electrical Requirements:	North America (60 Hz): 240 VAC@40A, 50A, or 60A
	Export (50 Hz): 230-240 VAC@ 1x32A, 1x20A/1x16A, or 1x16A/1x16A/1x16A
	or suitably rated circuit breaker to comply with local electrical codes. Certain
	countries may require dual power inputs; two GFCI RCD breakers are required
	for this configuration.
Warranty*	North America (60 Hz): 10 Years Shell, 7 Years Shell Surface, 5 Years Plumbing
•	Component Leaks, 5 Years Equipment and Controls, 5 Years Cabinet, 2 Years Jets,
	2 Years Lights, 1 Year Stereo
	Export (50 Hz): 10 Years Shell, 7 Years Shell Surface, 5 Years Plumbing
	Component Leaks, 5 Years Equipment and Controls, 5 Years Cabinet, 2 Years
	Jets, 2 Years Lights, 2 Years Stereo
Special Features (Optional)	
Audio System (Optional)	BLUEWAVE® Spa Stereo System with Bluetooth capability and Aux 3.5 mm head-
	phone jack port; 4 premium speakers, a powered subwoofer

Jacuzzi J-435 Operation/Seat Depths



A = 17.75" (45.09 cm) B = 27.75" (70.49 cm) C = 29.00" (73.66 cm) D = 23.00" (58.42 cm) E = 30.00" (76.20 cm) F = 23.50" (59.69 cm)



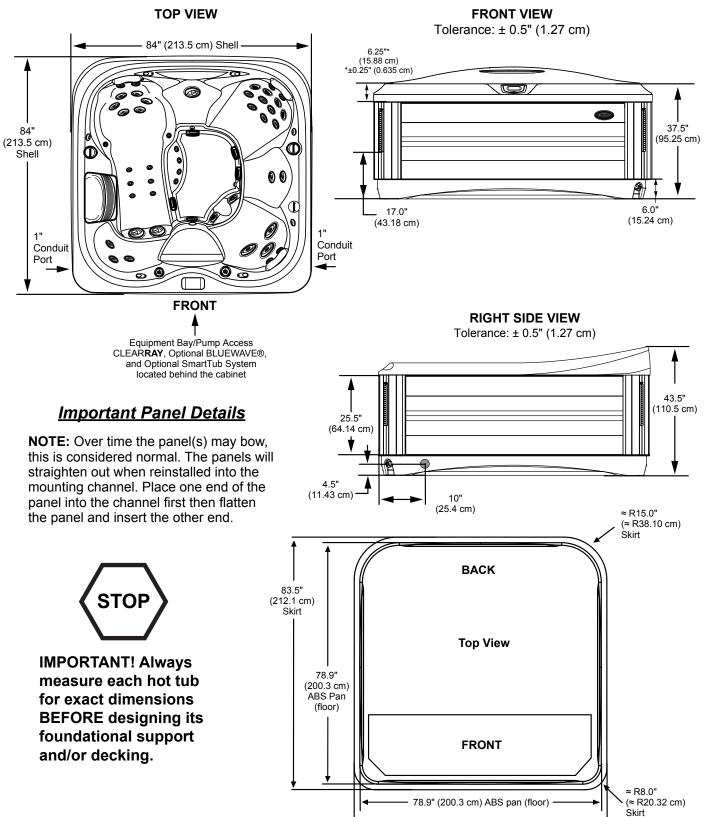
Listed dimensions represent distance from top of acrylic to lowest point in seat. **Tolerance ± 0.5"** (1.27 cm).



Dimensions/Specifications are Subject to Change Without Notice

Jacuzzi J-435

Dimensions



83.5" (212.1 cm) Skirt