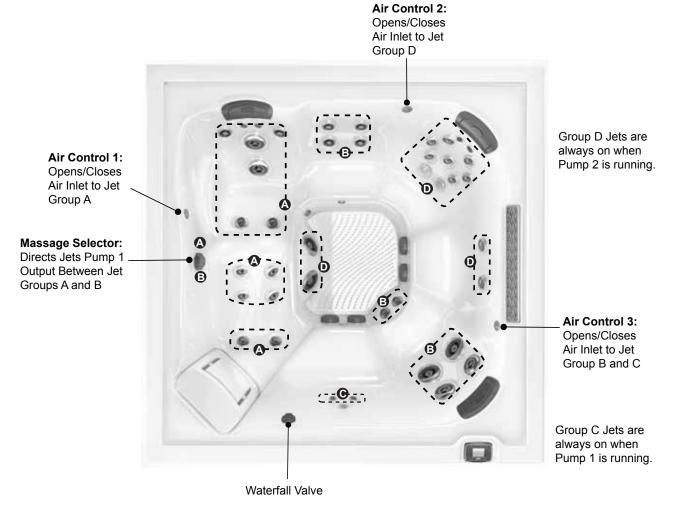
Jacuzzi J-LXL

Specifications

Seating Capacity	5-6
	91" x 91" x 34" (231 cm x 231 cm x 86 cm);
	For complete dimensions, see page 96
Dry Weight	
	4,625 lbs (2,098 kg) - Approximate
• · · · · ·	3,666 lbs (1,663 kg) - Approximate
	445 US gallons (1,685 Liters)- Approximate
	330 US gallons (1,249 Liters)- Approximate
	Solid state electronic controls with LED readout,
	programmable temperature, filtration, and heat cycles
Pump 1	North America (60 Hz): 1-Speed, 5.1 HP brake, 2.5 HP
	continuous, 56 Frame
Export (50 Hz):	2-Speed, 2.0 HP continuous
	North America (60 Hz): 1-Speed, 5.1 HP brake, 2.5 HP continuous, 56 Frame
	1-Speed, 2.0 HP continuous
Circulation Pump	
Total PowerPro® Jets	39 (Plus 2 IR Light Therapy)
	2 PowerPro® NX2, 2 PowerPro® RX, 2 PowerPro® FX Large Rotational,
	2 PowerPro® FX Rotational, 6 PowerPro® FX
Seat B Jets	
Seat C Jets	2 PowerPro® NX2, 7 PowerPro® FX, 2 IR Light Therapy
Seat D Jets	2 PowerPro® FX Rotational
Seat E Jets	2 PowerPro® FX Large Rotational, 2 PowerPro® MX
Seat F Jets	
Footwell (G)	2 PowerPro® FX, 2 PowerPro® MX
Massage Selector	
Air Controls	3, On/Off rocker switch air controller
Water Management System	One ProClarity® 40 ft [*] filter cartridge and 1 ProClarity® depth load filter on 8-hour
	circulation pump; one ProCatch® bag with ProClear® 60 ft filter; Floating Weir;
	Factory installed CLEARRAY Active Oxygen™ Clean Water System
	Factory installed CLEARRAY Active Oxygen™ Clean Water System
	Two underwater light with 4 color modes, waterfall lights, exterior corner lights
	Modern Hardwood, Brushed Gray, Smoked Ebony
Acrylic Colors	Platinum, Porcelain
Headrests	
	One; Independent flow rate (on or off) adjustment powered by pump 1
Electrical Requirements:	North America (60 Hz): 240 VAC@40A, 50A, or 60A
	Export (50 Hz): 230-240 VAC@1x32A, 1x20A/1x16A, or 1x16A/1x16A/1x16A,
	or suitably rated circuit breaker to comply with local electrical codes. Certain
	countries may require dual power inputs; two GFCI RCD breakers are required
	for this configuration.
Warranty*	North America (60 Hz): 10 Years Shell, 7 Years Shell Surface, 5 Years Plumbing
	Component Leaks, 5 Years Equipment and Controls, 5 Years Cabinet, 2 Years Jets,
	2 Years Lights;
	Export (50 Hz): 10 Years Shell, 7 Years Shell Surface, 5 Years Plumbing
	Component Leaks, 5 Years Equipment and Controls, 5 Years Cabinet,
	2 Years Jets, 2 Years Lights
Audio System (Optional)	N/A

Jacuzzi J-LXL

Operation/Seat Depths



39 Total Jets (plus 2 IR Light Therapy)





Power-Pro® RX Jets (6)



Power-Pro® FX Jets (15)



Power-Pro® FX Rotational Jets (4)



Power-Pro® FX Large Rotational Jets (4)



Power-Pro® MX Jets (4)



Jacuzzi® IR + Red Light Therapy Lights (2)

Spa Operation Subject to Change without Notice

Seat Depths


A = 25.00" (63.50 cm) F = 18.38" (46.67 cm) B = 22.00" (55.88 cm) G = 24.25" (61.60 cm)

C = 27.00" (68.58 cm) H = 31.00" (78.74 cm)

D = 20.88" (53.02 cm)

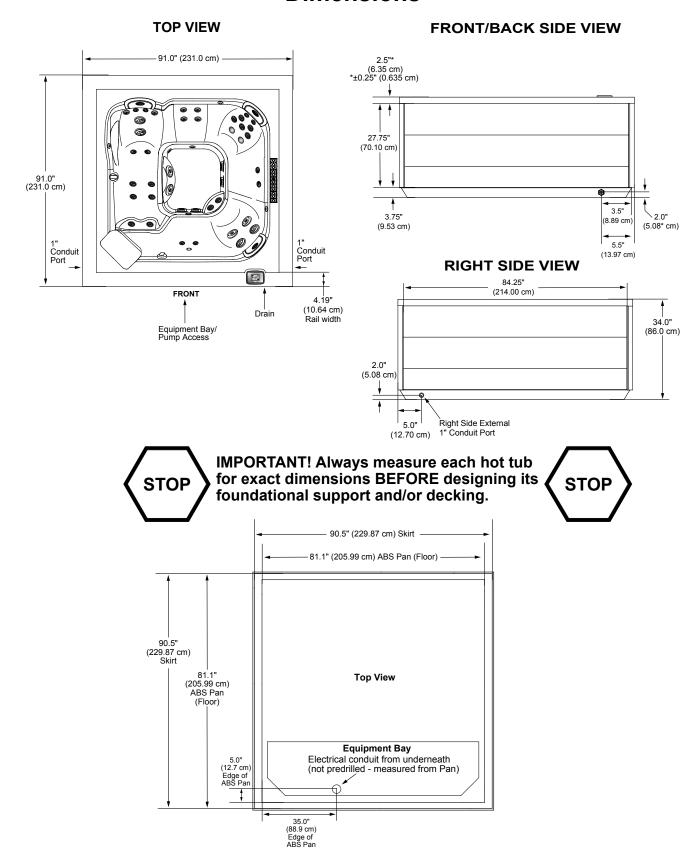
E = 26.25" (66.68 cm)

Listed dimensions represent distance from top of the deck to lowest point in seat. Tolerance ± 0.5" (1.27 cm).



Jacuzzi J-LXL

Dimensions



Dimensions/specifications subject to change without notice. Tolerance: ± 0.5" (1.27 cm)